



#### **Coordinate System:**

State Plane Coordinate, Missouri East Zone North American Datum 1983 Survey Feet

### Driver Training Map Perliminary- for discussion purposes Only

This document and its intended use is controlled by St. Louis Lambert International Airport. The reproduction or dissemination of this document, or any part thereof, by any process, is prohibited without the written permission of the St. Louis Lambert International Airport. The information contained on this document has been compiled from multiple sources, and the St. Louis Lambert International Airport does not make any warranties to its repesentation or accuracy. The information represented or implied on this document is the property of the St. Louis Lambert International Airport.

repared By:	Review and Approval By:
<sub>oate:</sub> June 2019	Date:
Revision No:	Drawing Name:
Date:	DriverTrainingMap_Old.mxd

### **Airport Operation Center**

314-426-8040/41/42


24 hrs

### **Airport Operations Area**


- → Yield to All Aircraft
- → Never Pass Under Any Portion of an Aircraft
- → FOD is EVERYONE'S Responsibility
- → Use of Personal Cell Phones is Prohibited



**Runway Hold Position Sign** 



Runway Hold Position Marking



**Runway Guard Light (RGL)** 




**Taxiway Location Sign** 

### **Airport Operations Area**



**ILS Hold Position Marking** 





**High Speed Taxiway Do Not Enter Sign** 

### **Ground Control**

- → Monitor ATC Radio at all times
- → ATC Ground Frequencies 121.90
- → Read Back ALL ATC Instructions

## Contact & **RECEIVE PERMISSION** from ATC when:

- **→** Entering the Movement Area
- → Entering Runway Safety Area
- **→** Crossing a Runway
- **→** Exiting the Movement Area

# Radio Communications and Phraseology

#### Glossary

- *→ Affirmative*: Yes
- → *Off*: No longer located in movement area/safety area
- → Go Ahead: State your request
- → *Hold*: Stop where you are
- → *Hold Short Of*: Proceed to but hold short of a specific point
- → Negative: No
- → **Proceed:** Authorized to begin or continue moving
- → *Read Back*: Repeat my message back to me
- → *Roger*: Received & understand all of your last transmission
- → Say Again: Repeat what you just said
- → Standby: Wait
- → Without Delay/Expedite:
  Proceed in a rapid/safe manner
- → State who you are calling
- → State who you are
- **→** State where you are
- → State what you want to do

### **Entering the Movement Area**

You: Ground, Vehicle \_\_\_\_\_ entering the movement area at \_\_\_\_\_, would like to drive on taxiway Charlie eastbound, will remain clear of all runways.

### Crossing a Runway

You: Ground, Vehicle \_\_\_\_\_ is on taxiway Charlie holding short of 24, request cross 24 to the Ramp.

### Exiting the Movement Area

You: Ground, Vehicle\_\_\_\_\_off of the movement area.

